This article was downloaded by: On: 24 January 2011 Access details: Access Details: Free Access Publisher Taylor & Francis Informa Ltd Registered in England and Wales Registered Number: 1072954 Registered office: Mortimer House, 37-41 Mortimer Street, London W1T 3JH, UK



# Journal of Macromolecular Science, Part A

Publication details, including instructions for authors and subscription information: http://www.informaworld.com/smpp/title~content=t713597274

A Dielectric Study on Dynamics of Tethered Ciiains: Styrene-Isoprene Diblock Copolymers in Bulk and in Selective Solvent

Tadao Kotaka<sup>a</sup>; Ming-Long Yao<sup>a</sup>; Hiroshi Watanabe<sup>a</sup>; Keiichiro Adachi<sup>a</sup> <sup>a</sup> Department of Macromolecular Science, Faculty of Science, Osaka University, Toyonaka, Osaka, Japan

To cite this Article Kotaka, Tadao , Yao, Ming-Long , Watanabe, Hiroshi and Adachi, Keiichiro(1992) 'A Dielectric Study on Dynamics of Tethered Ciiains: Styrene-Isoprene Diblock Copolymers in Bulk and in Selective Solvent', Journal of Macromolecular Science, Part A, 29: 6, 163 - 171

To link to this Article: DOI: 10.1080/10101329208054578 URL: http://dx.doi.org/10.1080/10101329208054578

# PLEASE SCROLL DOWN FOR ARTICLE

Full terms and conditions of use: http://www.informaworld.com/terms-and-conditions-of-access.pdf

This article may be used for research, teaching and private study purposes. Any substantial or systematic reproduction, re-distribution, re-selling, loan or sub-licensing, systematic supply or distribution in any form to anyone is expressly forbidden.

The publisher does not give any warranty express or implied or make any representation that the contents will be complete or accurate or up to date. The accuracy of any instructions, formulae and drug doses should be independently verified with primary sources. The publisher shall not be liable for any loss, actions, claims, proceedings, demand or costs or damages whatsoever or howsoever caused arising directly or indirectly in connection with or arising out of the use of this material.

## A DIELECTRIC STUDY ON DYNAMICS OF TETHERED CHAINS: STYRENE-ISOPRENE DIBLOCK COPOLYMERS IN BULK AND IN SELECTIVE SOLVENT

Tadao Kotaka, Ming-long Yao, Hiroshi Watanabe, and Keiichiro Adachi

Department of Macromolecular Science, Faculty of Science Osaka University, Toyonaka, Osaka 560, Japan

#### ABSTRACT

We examined by dielectric spectroscopy the dynamics of cis-polyisoprene (I) blocks tethered on glassy polystyrene (PS) domains in microphase separated styrene-isoprene (SI) diblock copolymers in bulk, in blends with PS-polybutadiene (SB) diblock copolymer, and also in solution of n-tetradecane (C14) that is a nonsolvent to S blocks. For the I blocks of SI in bulk and SI/SB blends the shape of the  $\varepsilon$ " curves that reflects the dielectric relaxation mode distribution is much broader than that for homo-PI chains The fact implies that the motion of densely in bulk. populated I blocks tethered on the rigid S domains is severely retarded by the neighboring tethered chains. Τn PI/SB/PS blends with (I+B)/S content  $\simeq$  50/50, in which the PI chains are confined in lamellae but not tethered, the mode distribution becomes narrow appoaching to that of homo-PI. In SI/PB/PS blends with  $(I+B)/S \simeq 50/50$ , in which the I blocks are tethered but rather sparsely distributed. the mode distribution also becomes narrower as  $\phi_{SI}$  is Addition of C14, which goes only into the I decreased. phase, releases thermodynamic constraints on the I blocks, leading to a narrower mode distribution close to but not quite to that of PI/C14 solutions. In SI/C14 as well as in SB/C14 solutions under certain conditions, a peculiar mode emerges, which is probably related to the stability of a regular arrey of S-cores of these diblock copolymer micelles in C14 solution.

#### INTRODUCTION

In a block copolymer system composed of immiscible components several opposing thermodynamic constraints are

#### 163

Copyright © 1992 by Marcel Dekker, Inc.

competing to govern the morphology and properties: The segregation effect that is the tendency of the components to segregate each other; the osmotic effect that tends to keep the segment density as uniform as possible in each phase; and the elastic effect that tends to maximize conformational entropy of each block chain. As a result of such competition, a microphase separated (microdomain) structure is formed in the system, exerting strong influences on its physical properties. An interesting case is a diblock copolymer composed of immiscible rubbery and glassy components, in which rubbery blocks are tightly tethered on rigid glassy domains. The above mentioned competition prevails primarily in the rubbery phase. Thus it provides an interesting model system for studying dynamics of the tethered chains.

However, such a study involves a difficult problem: For example, through viscoelastic spectroscopy, the response of the tethered chains is often overwhelmed by the contribution from the rigid glassy domains of their regular array, which is thus not easily separated. Dielectric spectroscopy, on the other hand, is a powerful technique especially when applied on a special type of polymer called type-A that has dipoles all aligned parallel along the chain contour and exhibits dielectric relaxation called *dielectric normal mode* process due to the global motion of the chains.<sup>2,3</sup> The relaxation reflects fluctuation or autocorrelation of the end-to-end vector of an individual chain, placed in any environment: Regardless of the chains being entangled or unentangled, tethered or unleashed.

Using SI diblock copolymers of polystyrene (PS) that has only parpendicular dipoles and *cis*-polyisoprene (PI) that has both parallel and parpendicular dipoles,<sup>3</sup> we attempted to examine by dielectric spectroscopy the motion of the I blocks tethered on the rigid S domains and confined in the I microdomain.<sup>4</sup>

#### MATERIALS AND METHODS

Styrene-isoprene (SI) diblock copolymers were prepared via anionic polymerization: First living PI anions were prepared with sec-BuLi in n-heptane, which was then replaced by benzene for further addition of PS blocks to obtain SI samples.<sup>4</sup> For comparison, we used homo-PI samples and also PS-polybutadiene (SB) diblock samples. PB chains do not possess parallel dipoles, and thus do not exhibit normal modes. All these samples were of narrow molecular weight distribution with  $M_W/M_{\rm n} < 1.1$ . The samples were coded as SI(L-M), SB(L-M), PI(M), PB(M) and PS(L) with L and M being  $M_W$  in kilo dalton.

Dielectric measurements were made on SI, SB and PI in bulk and their blends.<sup>4</sup> In such blends, we often used

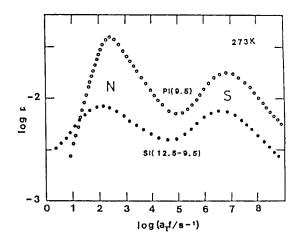


Fig.1.  $\varepsilon$ " master curves reduced to 273 K of SI(12.5-9.5) and its precursor PI(9.5) in bulk.

homo-PS and PB to adjust the (I+B)/S volume ratio close to 50/50 to retain an alternating rubbery-glassy lamellar morphology as much as possible. The measurements were also made on solutions in a selective solvent, *n*-tetradecane (C14) that dissolves only PI and PB and precipitates PS, and on solutions in a common solvent, toluene (TL) that dissolves both components equally well.<sup>4</sup> In the former the interface on which the I or B blocks are tethered is rigid, but in the latter, it is loose and easily deformable.

The dielectric measurements were made with a transformer bridge (General Radio 1615A) in the range of frequency f from 20 to 50 kHz and in the temperature range of 200 to 410 K. For low temperature data of the bulk films in which S domains are in a rigid glassy state, the time-temperature superposition was valid with the shift factor a<sub>T</sub> conforming to that of PI or PB in bulk.<sup>4</sup> In the followings we primarily examine the master curves of dielectric constant  $\varepsilon'$  and loss  $\varepsilon''$  constructed from such low temperature data.

#### **RESULTS AND DISCUSSION**

**Bulk systems:** Figure 1 compares the  $\varepsilon$ " master curve of precusor PI(9.5) with those of SI(12.5-9.5), for which

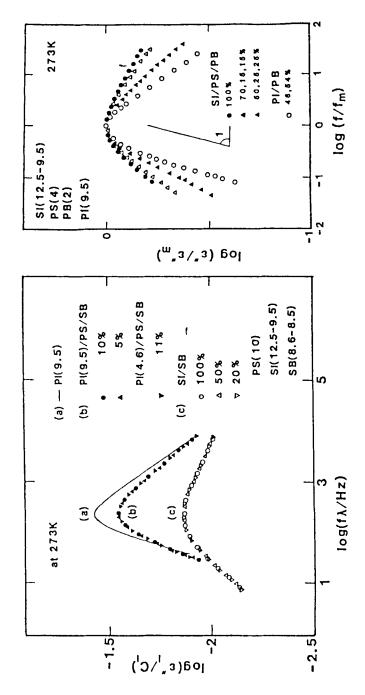
only low T data have been reduced to 273 K. The high f loss peaks correspond to the PI segment mode common to SI and PI, and thus independent of I block molecular weight  $M_I$ . The low f dispersions are, on the other hand, strongly dependent on  $M_I$ , and reflect the normal modes of I blocks and PI chains. For SI, the low f peak is considerably broadened and the longest relaxation time  $\tau_n$  is prolonged, because of the strong thermodynamic constraints due to the densely populated surrounding tethered chains. For SI, the  $\varepsilon$  "  $\propto$  f dependence is not seen in the low f limit examined, as opposed to the precursor PI that exibits the characteristic relaxation tail where  $\varepsilon$ "  $\propto$  f.

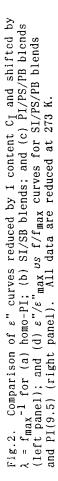
To see whether the  $\varepsilon$ " curve in Figure 1 actually reflects the motion of a single I block chain in SI as in the case of pure PI, we examined blends of SI(12.5-9.5) with SB(8.6-8.5) that has the block length and composition similar to the SI. Their  $\varepsilon$ "/C<sub>I</sub> vs f/f<sub>max</sub> curves are shown in Figure 2 (a) and (c). We also examined blends of PI(9.5)/PS(10)/SB(8.6-8.5) and SI/PS(4)/PB(2), in all of which (I+B)/S  $\simeq$  50/50, to see the effects of releasing tethered I- or B- chains from the SI/SB blends. The results are shown in Figure 2(b) and 2(d).

In SI/SB blends, the I+B mixed phase form lamellae, in which dielectric correlation among I-blocks, if exists, should have been reduced as SI is replaced by dielectrically inactive SB. We found that although the  $\varepsilon$ " curve shifts its location to high f side with decreasing SI content  $\phi_{SI}$ , the shape of the  $\varepsilon$ " curve that reflects the distribution of relaxation times remains unchanged (cf., Fig. 2c). On the contrary, in PI/PS/SB blnends in which I-chians are released from the rigid S-domain interface, the shape of the  $\varepsilon$ " curves is again the same but is narrower than that of SI and SI/SB blends, and is close to that of PI as represented with the Rouse and/or tube model.

In I+B lamellae of SI/PS/PB blends, tethered I-blocks are sparsely distributed on the S-interface and free PB chains released from SB fill the space. These blends are rather unstable because of the lack of SI (or SB) stabilizing the microdomains. Thus we could not reduce  $\phi_{SI}$  much in the blends. Still we see in Figure 2 (d), as SI is replaced by PS+PB, the  $\varepsilon$ " curve shifts to the high f side and its shape also becomes narrower approaching to that of PI/PB blends which is the same as that of homo-PI.

The broadening of the  $\varepsilon$ " curves of SI and SI/SB blends is presumably due to large scale synchronized waving motion of the densely populated tethered I (and B) blocks. The motion of less densely populated I-blocks in SI/PS/PB blends is restricted to some extent but much less than that in SI and SI/SB blends. The free PI chains in PI/PS/SB blends are confined in the narrow I+B lamellae





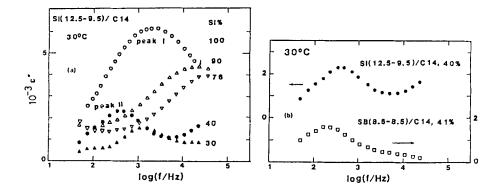


Fig.3. (a) Changes of  $\varepsilon$ " curves at 30°C of SI(12.5-9.5)/C14 with  $\phi_{SI}$ ; and (b) comparison of  $\varepsilon$ " curves at 30°C of SI(12.5-9.5)/C14 and SB(8.6-8.5)/C14 at 40%.

but not tethered on the S-interface, thus their motion is far less severely restricted than the tethered chains but less free than the unrestricted homo-PI chains in bulk and in PI/PB blends.

*n*-Tetradecane (C14) solutions: When an I-selective solvent, *n*-tetra- decane (C14) is added to a bulk SI system, the solvent goes almost exclusively into the I phase increasing its volume fraction and reducing the I segment concentration in the I (+C14) phase, but the S domains still remain rigid. We then expect that although the I blocks are still tightly tethered, the osmotic and elastic effects, imposed on their motion should have been significantly reduced.

Figure 3 shows the  $\varepsilon$ " curves reduced at  $30^{\circ}$ C of (a) SI(12.5-9.5)/C14 with  $\phi_{SI}$  decreasing from 100% to 30%, and from 100% to 30%, and (b) the SI/C14 and SB(8.6-8.5)/C14 with  $\phi_{SI}$  = 40%. For high  $\phi_{SI}$  ( $\leq$  76%) solutions, the  $\varepsilon$ " peaks reflect the normal mode process of the I blocks. However, for low  $\phi_{SI}$  ( $\geq$  40%) solutions, the corresponding normal mode peaks (peak I) are not seen but a new peak (peak II) emerges that is also seen in SB/C14(40%) (*cf.*, Fig. 3b), on which we will discuss later. (The  $\varepsilon$ " peaks due to S segments appear in a much higher f range ( $\geq$  10 MHz) inaccessible to our brigdes.)

The peak location of the normal modes of SI/C14 shifts to high f side in a rather complicated manner and the shape becomes somewhat sharper with decreasing  $\phi_{SI}$ . For precursor PI/C14, the loss curves shifted their location without changing their shape.

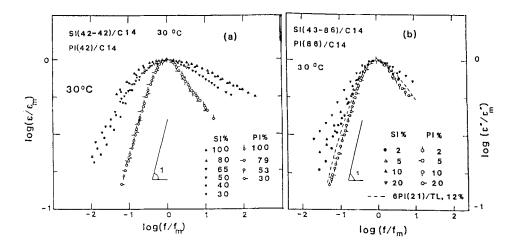


Fig.4. Comparison of reduced  $\varepsilon$ " curves at 30°C (a) for SI(42-42)/C14 and PI(42)/C14 with various SI and PI concentrations  $\phi_{SI}$  and  $\phi_{PI}$ ; and (b) those for SI(43-86)/C14 and PI(86)/C14 with various  $\phi_{SI}$  and  $\phi_{PI}$ . The dashed curve is for 6-arm star 6PI(21)/TL with  $\phi_{PI} = 12\%$ .

To see the features of the changes in the  $\varepsilon$ " curves, we compared in Figure 4(a) the normalized  $\varepsilon$ "/ $\varepsilon$ "<sub>max</sub>  $\upsilon s$  f/fm curves at 30°C of the same SI(42-42)/C14 against its precusor PI(42)/C14, and (b) those of SI(43-86)/C14 and its PI(86)/C14 with decreasing  $\phi_{SI}$  (or  $\phi_{PI}$ ) from 20 down to 2%. With decreasing  $\phi_{SI}$ , the shape of the normalized  $\varepsilon$ " curves becomes sharper, and approaches to that of the precursor PI/C14 solutions that is independent of  $\phi_{PI}$ . However, even the  $\varepsilon$ " curve of the 2% SI/C14 solution shown in Figure 5(b) is broader than that of 6-arm star PI, 6I(21), C14 solution. These results indicate the addition of C14 reduces significantly the thermodynamic constraints on the tethered I block chains, as anticipated.

To examine the nature of the new  $\varepsilon$ " peaks (peak II) found in both SI(12.5-9.5) and SB(8.6-8.5), we compared in Figure 5 the changes of  $\varepsilon$ " curves of their 40% C14 solutions with temperature. With increasing temperature up to 80°C, the peaks II rapidly diminish. Since we see the peaks in both SI and SB solutions, these peaks must be due to the S segments of the block polymers. Our preliminary SAXS and dynamic viscoelastic spectroscopy suggested that SI or SB micelles with S cores still existed at these tempeatures, but the higher order structure of the micelles (the macrolattice) began to

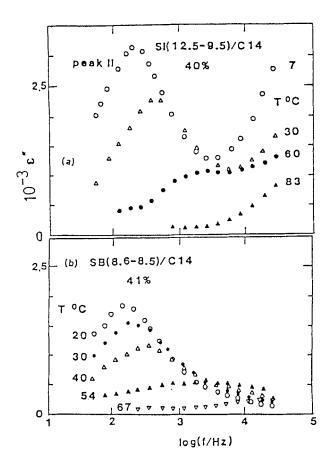


Fig.5. Changes of  $\varepsilon$ " curves covering the peak II area for SI(42-42)/C14 and SB(41-42)/C14 at 40% with temperature.

become unstable or disordered at the temperature at which the peak II disappears. $^{1}$ 

Toluene solutions: By adding a common solvent, toluene (TL), that goes into both I- (or B-) and S-phases, we have a system with soft (S+TL) domains and loosely bound I blocks diluted with TL, or even we have a hongeneous solution without any phase separation taking place. Although we do not show the data here, in SI(42-42)/TL with  $\phi_{SI} \leq 25\%$  the  $\varepsilon$ " curves exhibit a single  $\varepsilon$ " peak, independent of  $\phi_{SI}$ , while in those with  $\phi_{SI} \ge 30\%$ , the  $\varepsilon$ " curves exhibit two peaks. However, in SB(41-42)/TL with any  $\phi_{PB}$ , we do not see any corresponding  $\varepsilon$ " peaks, the peaks found in SI/TL solutions should be due to the normal modes of the I blocks.

According to SAXS results on SI(42-42)/TL,<sup>5</sup> the solution undergoes microphase separation around  $\phi_{ST} \simeq 13.3$  $\sim$  24.5 at 0°C, which appeared to accompany rather sudden change in the shape of the  $\varepsilon$ " curves found between 25 and 28%. Unlike in the SI-bulk and SI/C14 solutions, the S phase of the SI/TL solutions is in the rubbery to flow region, the I blocks are not tightly tethered on the interface but their junctions are readily mobile. This situation is reflected in the double peaks of microphase separated SI/TL solutions. On the other hand, the behavior of homogeneous single phase SI/TL systems can be described quite well by an earlier theory of Stockmayer-Kennedy<sup>6</sup> dealing with a Rouse chain composed of two blocks with different local friction coefficients.<sup>4</sup> These problems will be discussed in later publications in greater detail.

#### ACKNOWLEDGEMENTS

We thank the Japan Society for Promotion of Science for a grant that enabled us to participate in this Tethered Chains I Symposium.

### REFERENCES

- Watanabe, H.; Kotaka, T. Polym. Eng. Rev. 1984, 4, 73; Kotaka, T.; Watanabe, H., in Ottenbrite, Utracki, and Inoue eds., Current Topics in Polymer Science, Vol. II, Hanser, New York, 1987.
- 2. Stockmayer, W. H. Pure Appl. Chem. 1969, 15, 539.
- Adachi, K.; Kotaka, T. Macromolecules 1984, 17, 120; *ibid.*, 1985, 18, 466; Imanishi, Y.; Adachi, K.; Kotaka, T. J. Chem. Phys. 1988, 89, 7585; *ibid.*, 1988, 89, 7593.
- Yao, M-L.; Watanabe, H.; Adachi, K.; Kotaka, T. Macromolecules 1991, in press; *ibid.*, 1991, submitted for publication.
- Bsalsara et al. Personal communication, 1991; Macromol. Chem. 1991, in press.
- Stockmayer, W. H.; Kennedy, J. W. Macromolecules 1975, 8, 351.